Wyoming Department of Education

Dr. Jim McBride, Superintendent of Public Instruction
Hathaway Building, 2nd Floor, 2300 Capitol Avenue
Cheyenne, WY 82002-0050
Phone 307-777-7673 Fax 307-777-6234 Website www.k12.wy.us

Hathaway Scholarship Statistics for the 06/07 Academic Year

10/22/2007

Hathaway Scholarship Statutory Reports

= Not reporting this Year

Report	Statutory Reference	Rule Reference	Information Required	Conditions / Remarks
Α			Count of applicants	
В	21-16-1308(c)(vi)	Ch. 38 21 (e) (i)	Count of students awarded a scholarship	For report C: Denominator = All Wyo HS grads / residents initially registered
С			Percent of students awarded a scholarship	in an eligible institution. (Report A)
D E			Count of students subsequently enrolling Percent of students subsequently enrolling	1
F	21-16-1308(c)(i)	Ch. 38 21 (e) (ii)	Rate of retention of scholarship recipients	
G			Persistence rate of Freshman recipients	
н	04.40.4000(-\/;;;)	Ob 00 04 (-) ("")	Persistence rate of Sophomore recipients	
- 1	21-16-1308(c)(iii)	Ch. 38 21 (e) (iii)	Persistence rate of Junior recipients	
J			Persistence rate of Senior recipients	
K			Rate of recipients graduating in 4 years - Bacc degree	
L		Ch. 38 21 (e) (iv) A	Rate of recipients graduating in 5 years - Bacc degree	
М	21-16-1308(c)(iv)		Rate of recipients graduating in 6 years - Bacc degree	
N	21 10 1000(0)(11)		Rate of recipients graduating in 1 year - Cert or Assc degree	
0		Ch. 38 21 (e) (iv) B	Rate of recipients graduating in 2 years - Cert or Assc degree	
Р			Rate of recipients graduating in 3 years - Cert or Assc degree	

Hathaway Scholarship Statutory Reports

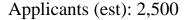
= Not reporting this Year

Report	Statutory Reference	Rule Reference	Information Required	Conditions / Remarks
Q		Ch. 38 21 (e) (v) A	Promotional Progress - Qualified through HS graduation - GPA/ACT	
R	21-16-1308(c)(ii)	Ch. 38 21 (e) (v) B	Promotional Progress - Qualified through HS graduation - GPA/WorkKeys	Rate of Retention is used for these reports.
S		Ch. 38 21 (e) (v) C	Promotional Progress - Qualified through GED/ACT	reports.
Т		Ch. 38 21 (e) (v) D	Promotional Progress - Qualified through Home Based Ed Program	
U		Ch. 38 21 (e) (vi) A	Count of students losing elig Qualified through HS graduation - GPA/ACT	
V		Ch. 38 21 (e) (vi) B	Count of students losing elig Qualified through HS graduation - GPA/WorkKeys	
W		Ch. 38 21 (e) (vi) C	Count of students losing elig Qualified through GED/ACT	
Х		Ch. 38 21 (e) (vi) D	Count of students losing elig Qualified through Home Based Ed Program	
Υ			Count of students failing to meet SAP due to min credit hrs	
Z	21-16-1308(c)(ii)	Ch. 38 21 (e) (vii) A	Count of students failing to meet SAP due to min GPA	
ZA	21-10-1306(C)(II)	Cn. 36 21 (e) (vii) A	Percent of students failing to meet SAP due to min credit hrs	
ZB			Percent of students failing to meet SAP due to min GPA	
ZC		Ch 39 34 (a) (vii) B	Count of students failing to maintain min continuous enrollment requirements	
ZD		Ch. 38 21 (e) (vii) B	Percent of students failing to maintain min continuous enrollment requirements	
ZE		Ob. 20 04 (a) (aii) O	Count of students failing to enroll in the eligible institution	Assembled but following
ZF		Ch. 38 21 (e) (vii) C	Percent of students failing to enroll in the eligible institution	Awarded, but failed to enroll.
ZG	21-16-1308(c)(vii)	Ch. 38 21 (f) (i)	Relationship between courses taken, grades earned in HS, and student's ACT and/or WorkKeys test scores	
ZH	21-16-1308(c)(viii)	Ch. 38 21 (f) (ii)	Relationship between courses taken, grades earned in HS, and student's college/university GPA	

Reports A and C pending



Distribution of Enrolled Hathaway Students during the 06/07 Academic Year



Awarded: 1,903

Enrolled: 1,854 159 1,575 117 (3 students not accounted for in some calculations) **Spring 2007** 1,692 **Fall 2006** 1,734

This data was used to compute retention rates and rates for students losing eligibility due to not meeting the continuous enrollment requirement.

This data was used to compute rates for students losing eligibility due to not meeting required credit hours and/or GPA.

Awarded and Enrolled Students



Count and Percent of awarded students subsequently enrolling in the Hathaway Scholarship Program (HSP) during the 06/07 Academic Year

Statutory Reference: 21-16-1308(c)(vi) Rule Re

Rule Reference:Ch. 38 21 (e) (i)

Front Page Reference: B, D and E

Remarks: For reporting purposes, an Awarded Students is defined as a student that qualified for a Hathaway Scholarship. Awarded Students include students who may not have received Hathaway scholarship funds pursuant to Section 15 (a) of Chapter 38, Emergency Hathaway Rules. A student enrolling in more than one institution during the year is only counted once and is assigned to the first institution he/she enrolled in. Most institutions provided records for enrolled students only, which explains the 100% Enrolled/Awarded rates. Numbers in parenthesis represent the institution's calculations and indicates pending reconciliation with WDE.

		Casper College	Central Wyoming College	Eastern Wyoming College	Laramie County Community College	Northern Wyoming Community College District	Northwest College	Western Wyoming Community College	Community College Total	University of Wyoming	Grand Total
	06/07 Awarded Students	48	10	15	22	11	24	14	144		144
CAREER	06/07 Awarded Students Enrolled	35	10	15	22	11	22	12	127		127
	% of Awarded Students	72.92%	100.00%	100.00%	100.00%	100.00%	91.67%	85.71%	88.19%		88.19%
	06/07 Awarded Students	100	27	7	75	37	43	62	351	166	517
OPPORTUNITY	06/07 Awarded Students Enrolled	97	27	5	69	37	43	56	334	166	500
	% of Awarded Students	97.00%	100.00%	71.43%	92.00%	100.00%	100.00%	90.32%	95.16%	100.00%	96.71%
	06/07 Awarded Students	98	30	20	62	58	67	83	418	326 ₍₃₂₇₎	744
PERFORMANCE	06/07 Awarded Students Enrolled	94	30	20	61	58	66	76	405	326 ₍₃₂₇₎	731
	% of Awarded Students	95.92%	100.00%	100.00%	98.39%	100.00%	98.51%	91.57%	96.89%	100.00%	98.25%
	06/07 Awarded Students	42	4	7	26	26	31	27	163	335 ₍₃₃₄₎	498
HONORS	06/07 Awarded Students Enrolled	41	4	7	25	26	31	27	161	335(334)	
	% of Awarded Students	97.62%	100.00%	100.00%	96.15%	100.00%	100.00%	100.00%	98.77%	100.00%	99.60%
	06/07 Awarded Students	288	71	49	185	132	165	186	1,076	827	1,903
Total	06/07 Awarded Students Enrolled	267	71	47	177	132	162	171	1027	827	1,854
	% of Awarded Students	92.71%	100.00%	95.92%	95.68%	100.00%	98.18%	91.94%	95.45%	100.00%	97.43%



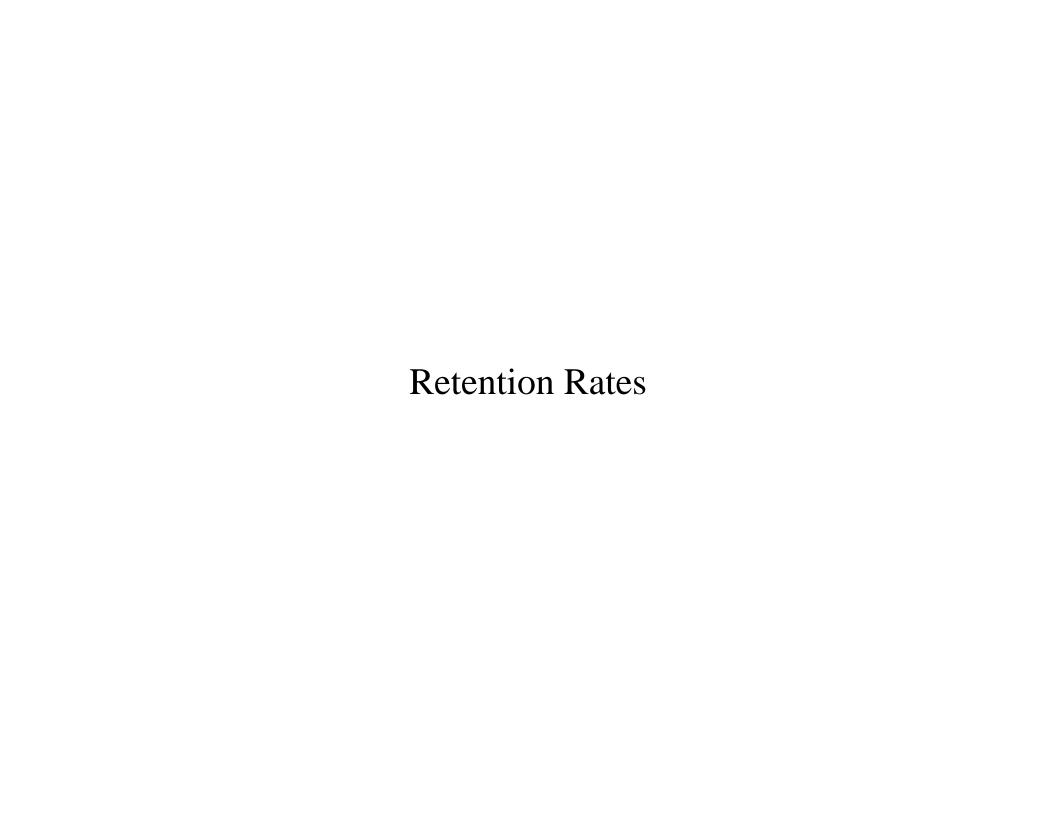
Count and Percent of Awarded Students Failing to Enroll in the Hathaway Scholarship Program During the 06/07 Academic Year

Statutory Reference: 21-16-1308(c)(ii)

Rule Reference:Ch. 38 21 (e) (vii) C

Front Page Reference: **ZE and ZF**

	Casper College	Central Wyoming College	Eastern Wyoming College	Laramie County Community College	Northern Wyoming Community College District	Northwest College	Western Wyoming Community College	Community College Total	University of Wyoming	Grand Total
06/07 Awarded Students	288	71	49	185	132	165	186	1,076	827	1,903
06/07 Awarded Students Failing to Enroll	21	0	2	8	0	3	15	49	0	49
Percent of Awarded Students	7.29%	0.00%	4.08%	4.32%	0.00%	1.82%	8.06%	4.55%	0.00%	2.57%





Statutory Reference: 21-16-1308(c)(i) Rule Reference: Ch. 38 21 (e) (ii)

Front Page Reference: F

Remarks: For reporting purposes, "Recipient" is the equivalent to "Enrolled". Recipients include students who may not have received Hathaway scholarship funds pursuant to Section 15 (a) of Chapter 38, Emergency Hathaway Rules. Hathaway students continuing in the Spring 07 semester were not necessarily enrolled in the same institution they originally enrolled in for Fall 2006. Numbers in parenthesis represent the institution's calculations and indicates pending reconciliation with WDE.

	Casper College	Central Wyoming College	Eastern Wyoming College	Laramie County Community College	Northern Wyoming Community College District	Northwest College	Western Wyoming Community College	Community College Total	University of Wyoming	Grand Total
Fall 2006 Enrolled HSP Students	241	61 (63)	42	161	120	151	157	933	801	1,734
Fall 2006 Enrolled HSP Students Continuing in Spring 2007	212	52 (56)	38	137	90	137	140	806	768	1,574
RetentionRate	87.97%	85.25% (88.89%)	90.48%	85.09%	75.00%	90.73%	89.17%	86.39%	95.88%	90.77%



Promotional Progress (Retention Rate) for HSP Students who Qualified through HS Graduation Using GPA and ACT Scores

Statutory Reference: 21-16-1308(c)(ii)

Rule Reference: Ch. 38 21 (e) (v) A

Front Page Reference: Q

Remarks: Hathaway students continuing in the Spring 07 semester were not necessarily enrolled in the same institution they originally enrolled in for Fall 2006. Numbers in parenthesis represent the institution's calculations and indicates pending reconciliation with WDE.

		Casper College	Central Wyoming College	Eastern Wyoming College	Laramie County Community College	Northern Wyoming Community College District	Northwest College	Western Wyoming Community College	Community College Total	University of Wyoming	Grand Total
	Fall 2006 Enrolled HSP Students	25	7 (9)	14	14	9	19	8	96		96
CAREER	Fall 2006 Enrolled HSP Students Continuing in Spring	21	6 (8)	11	13	8	15	6	80		80
	RetentionRate	84.00%	85.71%	78.57%	92.86%	88.89%	78.95%	75.00%	83.33%		83.33%
	Fall 2006 Enrolled HSP Students	88	22	5	62	32	40	51	300	159 ₍₁₆₀₎	459
OPPORTUNITY	Fall 2006 Enrolled HSP Students Continuing in Spring	75	19 (21)	5	51	21	36	42	249	142	391
	RetentionRate	85.23%	86.36%	100.00%	82.26%	65.63%	90.00%	82.35%	83.00%	89.31%	85.19%
	Fall 2006 Enrolled HSP Students	81	26	16	55	53	61	71	363	313 (312)	676
PERFORMANCE	Fall 2006 Enrolled HSP Students Continuing in Spring	73	22 (24)	15	46	40	57	66	319	298	617
	RetentionRate	90.12%	84.62%	93.75%	83.64%	75.47%	93.44%	92.96%	87.88%	95.21%	91.27%
	Fall 2006 Enrolled HSP Students	33	3	7	18	22	25	23	131	325(329)	456
HONORS	Fall 2006 Enrolled HSP Students Continuing in Spring	31	3	7	16	18	23	22	120	324	444
	RetentionRate	93.94%	100.00%	100.00%	88.89%	81.82%	92.00%	95.65%	91.60%	99.69%	97.37%
	Fall 2006 Enrolled HSP Students	227	58 ₍₆₀₎	42	149	116	145	153	890	797	1,687
Total	Fall 2006 Enrolled HSP Students Continuing in Spring	200	50 (56)	38	126	87	131	136	768	764	1,532
	RetentionRate	88.11%	86.21%	90.48%	84.56%	75.00%	90.34%	88.89%	86.29%	95.86%	90.81%



Promotional Progress (Retention Rate) for HSP Students who Qualified through HS Graduation Using GPA and WorkKeys Scores

Statutory Reference: 21-16-1308(c)(ii) Rule Reference: Ch. 38 21 (e) (v) B

Front Page Reference: R

Remarks: Hathaway students continuing in the Spring 07 semester were not necessarily enrolled in the same institution they originally enrolled in for Fall 2006.

		Casper College	Central Wyoming College	Eastern Wyoming College	Laramie County Community College	Northern Wyoming Community College District	Northwest College	Western Wyoming Community College	Community College Total	University of Wyoming	Grand Total
	Fall 2006 Enrolled HSP Students	6	1		1			3	11		11
CAREER	Fall 2006 Enrolled HSP Students Continuing in Spring	5	0		1			3	9		9
	RetentionRate	83.33%	0.00%		100.00%			100.00%	81.82%		81.82%



Statutory Reference: 21-16-1308(c)(ii)

Rule Reference:Ch. 38 21 (e) (v) C

Front Page Reference: S

Remarks: Hathaway students continuing in the Spring 07 semester were not necessarily enrolled in the same institution they originally enrolled in for Fall 2006.

		Casper College	Central Wyoming College	Eastern Wyoming College	Laramie County Community College	Northern Wyoming Community College District	Northwest College	Western Wyoming Community College	Community College Total	University of Wyoming	Grand Total
	Fall 2006 Enrolled HSP Students				1				1		1
CAREER	Fall 2006 Enrolled HSP Students Continuing in Spring				1				1		1
	RetentionRate				100.00%				100.00%		100.00%
	Fall 2006 Enrolled HSP Students	1				1			2		2
OPPORTUNITY	Fall 2006 Enrolled HSP Students Continuing in Spring	1				1			2		2
	RetentionRate	100.00%				100.00%			100.00%		100.00%
	Fall 2006 Enrolled HSP Students	3	2			2	1		8		8
PERFORMANCE	Fall 2006 Enrolled HSP Students Continuing in Spring	3	2			1	1		7		7
	RetentionRate	100.00%	100.00%			50.00%	100.00%		87.50%		87.50%
	Fall 2006 Enrolled HSP Students	1			3		1		5	1	6
HONORS	Fall 2006 Enrolled HSP Students Continuing in Spring	0			3		1		4	1	5
	RetentionRate	0.00%			100.00%		100.00%		80.00%	100.00%	83.33%
	Fall 2006 Enrolled HSP Students	5	2	0	4	3	2	0	16	1	17
Total	Fall 2006 Enrolled HSP Students Continuing in Spring	4	2	0	4	2	2	0	14	1	15
	RetentionRate	80.00%	100.00%		100.00%	66.67%	100.00%		87.50%	100.00%	88.24%



Promotional Progress (Retention Rate) for HSP Students who Qualified through a Home Based Education Program

Statutory Reference: 21-16-1308(c)(ii)

Rule Reference:Ch. 38 21 (e) (v) D

Front Page Reference: T

Remarks: Hathaway students continuing in the Spring 07 semester were not necessarily enrolled in the same institution they originally enrolled in for Fall 2006.

		Casper College	Central Wyoming College	Eastern Wyoming College	Laramie County Community College	Northern Wyoming Community College District	Northwest College	Western Wyoming Community College	Community College Total	University of Wyoming	Grand Total
	Fall 2006 Enrolled HSP Students	1			1				2		2
CAREER	Fall 2006 Enrolled HSP Students Continuing in Spring	1			0				1		1
	RetentionRate	100.00%			0.00%				50.00%		50.00%
	Fall 2006 Enrolled HSP Students				3				3	1	4
OPPORTUNITY	Fall 2006 Enrolled HSP Students Continuing in Spring				3				3	1	4
	RetentionRate				100.00%				100.00%	100.00%	100.00%
	Fall 2006 Enrolled HSP Students						1		1		1
PERFORMANCE	Fall 2006 Enrolled HSP Students Continuing in Spring						1		1		1
	RetentionRate						100.00%		100.00%		100.00%
	Fall 2006 Enrolled HSP Students	2			3	1	3	1	10	2	12
HONORS	Fall 2006 Enrolled HSP Students Continuing in Spring	2			3	1	3	1	10	2	12
	RetentionRate	100.00%			100.00%	100.00%	100.00%	100.00%	100.00%	100.00%	100.00%
	Fall 2006 Enrolled HSP Students	3			7	1	4	1	16	3	19
Total	Fall 2006 Enrolled HSP Students Continuing in Spring	3			6	1	4	1	15	3	18
	RetentionRate	100.00%			85.71%	100.00%	100.00%	100.00%	93.75%	100.00%	94.74%

Students Failing to Meet Continued Eligibility Requirements



Supplemental Report: Number and percent of students that lost eligibility during 06/07 sorted by reason.

The pages ahead breaks these numbers down further into categories provided by statute. Any student that was granted an exception for cause (a valid reason for not being able to meet requirements for continuous eligibility) is not excluded from the "lost eligibility" statistics since WDE has not requested such information from the institutions for this first year of the program. Numbers in parenthesis represent the institution's calculations and indicates pending reconciliation with WDE.

Failed to meet:	Casper College	Central Wyoming College	Eastern Wyoming College	Laramie County Community College	Northern Wyoming Community College District	Northwest College	Western Wyoming Community College	Community College Total	University of Wyoming	Grand Total
Continous Enrollment	29	9	4	24	30	14	17	127	33 (50)	160
Credit Hours Only	40	18	4	38	7	24	22	153	8 (26)	161
Cumulative GPA Only	12	1	0	11	6	7	3	40	175(44)	215
Cumulative GPA and Credit Hours	34	5	5	19	14	13	11	101	34(142)	135
Total	115	33	13	92	57	58	53	421	250 (262)	671
06/07 Enrolled	267	71	47	177	132	162	171	1027	827	1,854
% of 06/07 students that lost eligibility	43.07%	46.48%	27.66%	51.98%	43.18%	35.80%	30.99%	40.99%	30.23% (31.68%)	36.19%



Count and Percent of Students Failing to Meet Satisfactory Academic Progress Due to Not Completing the Minimum Required Non Remedial Credit Hours

Statutory Reference: 21-16-1308(c)(ii)

Rule Reference:Ch. 38 21 (e) (vii) A

Front Page Reference: Y and ZA

Remarks: A student's attempted non-remedial hours for a semester declared whether a student was part-time or full-time. The completed non-remedial hours for the year were compared to the required hours based on part/full time statuses. Only students who enrolled in the Spring 2007 semester is included in these measures. Students who attended Fall 2006 only are accounted for in report ZC and ZD on page 10. Numbers in parenthesis represent the institution's calculations and indicates pending reconciliation with WDE.

		Casper College	Central Wyoming College	Eastern Wyoming College	Laramie County Community College	Northern Wyoming Community College District	Northwest College	Western Wyoming Community College	Community College Total	University of Wyoming	Grand Total
	Spring 2007 Enrolled HSP Students	30	8	12	20	10	18	10	108		108
CAREER	Spring 2007 Enrolled HSP Students Not Meeting Required Hrs	9	3 (2)	4 (2)	10	2	6	3	37		37
	Percent of Students	30.00%	37.50%	33.33%	50.00%	20.00%	33.33%	30.00%	34.26%		34.26%
	Spring 2007 Enrolled HSP Students	87	26	5	58	27	39	47	289	144	433
OPPORTUNITY	Spring 2007 Enrolled HSP Students Not Meeting Required Hrs	42	12 (11)	1 (0)	26	8	14	19	122	17	139
	Percent of Students	48.28%	46.15%	20.00%	44.83%	29.63%	35.90%	40.43%	42.21%	11.81%	32.10%
	Spring 2007 Enrolled HSP Students	90	26	18	57	42	64	71	368	300	668
PERFORMANCE	Spring 2007 Enrolled HSP Students Not Meeting Required Hrs	20	8 (6)	4 (3)	17	7	15	8	79	22	101
	Percent of Students	22.22%	30.77%	22.22%	29.82%	16.67%	23.44%	11.27%	21.47%	7.33%	15.12%
	Spring 2007 Enrolled HSP Students	38	4	7	22	23	29	26	149	334 (330)	483
HONORS	Spring 2007 Enrolled HSP Students Not Meeting Required Hrs	3	0	0	4	4	2	3	16	3	19
	Percent of Students	7.89%	0.00%	0.00%	18.18%	17.39%	6.90%	11.54%	10.74%	0.90%	3.93%
	Spring 2007 Enrolled HSP Students	245	64	42	157	102	150	154	914	778	1,692
Total	Spring 2007 Enrolled HSP Students Not Meeting Required Hrs	74	23 ₍₁₉₎	9 (5)	57	21	37	33	254	42	296
	Percent of Students	30.20%	35.94%	21.43%	36.31%	20.59%	24.67%	21.43%	27.79%	5.40%	17.49%



Count and Percent of Students Failing to Meet Satisfactory Academic Progress Due to Not Maintaining the Minimum Required Cumulative Grade Point Average for Non-Remedial Graded Courses

Statutory Reference: 21-16-1308(c)(ii) Rule Reference: Ch. 38 21 (e) (vii) A

Front Page Reference: Z and ZB

Remarks: The Hathaway GPA was calculated based on cumulative non-remedial graded hrs and points submitted by the institutions. (Cumulative non-remedial graded hrs and points was calculated for UW for the year based on submitted completed semester non-remedial hrs and points.) Only students who enrolled in the Spring 2007 semester is included in these measures. Students who attended Fall 2006 only are accounted for in report ZC and ZD on page 10. Numbers in parenthesis represent the institution's calculations and indicates pending reconciliation with WDE.

		Casper College	Central Wyoming College	Eastern Wyoming College	Laramie County Community College	Northern Wyoming Community College District	Northwest College	Western Wyoming Community College	Community College Total	University of Wyoming	Grand Total
	Spring 2007 Enrolled HSP Students	30	8	12	20	10	18	10	108		108
CAREER	Spring 2007 Enrolled HSP Students Not Meeting Required GPA	11	1 (0)	3 (2)	5	2	3	2	27		27
	Percent of Students	36.67%	12.50%	25.00%	25.00%	20.00%	16.67%	20.00%	25.00%		25.00%
	Spring 2007 Enrolled HSP Students	87	26	5	58	27	39	47	289	144	433
OPPORTUNITY	Spring 2007 Enrolled HSP Students Not Meeting Required GPA	23	4 (5)	1	16	8	11	8	71	78	149
	Percent of Students	26.44%	15.38%	20.00%	27.59%	29.63%	28.21%	17.02%	24.57%	54.17%	34.41%
	Spring 2007 Enrolled HSP Students	90	26	18	57	42	64	71	368	300	668
PERFORMANCE	Spring 2007 Enrolled HSP Students Not Meeting Required GPA	10	1 (3)	1	6	7	6	3	34	100	134
	Percent of Students	11.11%	3.85%	5.56%	10.53%	16.67%	9.38%	4.23%	9.24%	33.33%	20.06%
	Spring 2007 Enrolled HSP Students	38	4	7	22	23	29	26	149	334	483
HONORS	Spring 2007 Enrolled HSP Students Not Meeting Required GPA	2	0	0	3	3	0	1	9	31	40
	Percent of Students	5.26%	0.00%	0.00%	13.64%	13.04%	0.00%	3.85%	6.04%	9.28%	8.28%
	Spring 2007 Enrolled HSP Students	245	64	42	157	102	150	154	914	778	1,692
Total	Spring 2007 Enrolled HSP Students Not Meeting Required GPA	46	6 (8)	5 (4)	30	20	20	14	141	209	350
	Percent of Students	18.78%	9.38%	11.90%	19.11%	19.61%	13.33%	9.09%	15.43%	26.86%	20.69%



Count and Percent of Students Failing to Maintain Minimum Continuous Enrollment Requirements

Statutory Reference: 21-16-1308(c)(ii)

Rule Reference:Ch. 38 21 (e) (vii) B

Front Page Reference: ZC and ZD

Remarks: Fall 2006 students that failed to enroll in Spring 2007 in any eligible institution. Numbers in parenthesis represent the institution's calculations and indicates pending reconciliation with WDE.

		Casper College	Central Wyoming College	Eastern Wyoming College	Laramie County Community College	Northern Wyoming Community College District	Northwest College	Western Wyoming Community College	Community College Total	University of Wyoming	Grand Total
	Fall 2006 Enrolled HSP Students	32	8 (10)	14	17	9	19	11	110		110
CAREER	Fall 2006 Enrolled HSP Students Not Continuing in Spring 2007	5	2	3	2	1	4	2	19		19
	Percent of Students	15.63%	25.00%	21.43%	11.76%	11.11%	21.05%	18.18%	17.27%		17.27%
OPPORTUNITY	Fall 2006 Enrolled HSP Students	89	22	5	65	33	40	51	305	160	465
	Fall 2006 Enrolled HSP Students Not Continuing in Spring 2007	13	3 (1)	0	11	11	4	9	51	17	68
	Percent of Students	14.61%	13.64%	0.00%	16.92%	33.33%	10.00%	17.65%	16.72%	10.63%	14.62%
	Fall 2006 Enrolled HSP Students	84	28	16	55	55	63	71	372	313	685
PERFORMANCE	Fall 2006 Enrolled HSP Students Not Continuing in Spring 2007	8	4	1	9	14	4	5	45	15	60
	Percent of Students	9.52%	14.29%	6.25%	16.36%	25.45%	6.35%	7.04%	12.10%	4.79%	8.76%
	Fall 2006 Enrolled HSP Students	36	3	7	24	23	29	24	146	328	474
HONORS	Fall 2006 Enrolled HSP Students Not Continuing in Spring 2007	3	0	0	2	4	2	1	12	1	13
	Percent of Students	8.33%	0.00%	0.00%	8.33%	17.39%	6.90%	4.17%	8.22%	0.30%	2.74%
Total	Fall 2006 Enrolled HSP Students	241	61 (63)	42	161	120	151	157	933	801	1,734
	Fall 2006 Enrolled HSP Students Not Continuing in Spring 2007	29	9 (7)	4	24	30	14	17	127	33	160
	Percent of Students	12.03%	14.75%	9.52%	14.91%	25.00%	9.27%	10.83%	13.61%	4.12%	9.23%



Statutory Reference: 21-16-1308(c)(ii)

Rule Reference:Ch. 38 21 (e) (vi) A

Front Page Reference: U

Remarks: Numbers in parenthesis represent the institution's calculations and indicates pending reconciliation with WDE.

		Casper College	Central Wyoming College	Eastern Wyoming College	Laramie County Community College	Northern Wyoming Community College District	Northwest College	Western Wyoming Community College	Community College Total	University of Wyoming	Grand Total
	06/07 Enrolled Students	27	9	15	18	11	22	9	111		111
CAREER	Lost Eligibility	17	4 (3)	7	11	4	11	5	59		59
	Percent of Students	62.96%	44.44%	46.67%	61.11%	36.36%	50.00%	55.56%	53.15%		53.15%
	06/07 Enrolled Students	96	27	5	66	36	43	56	329	165	494
OPPORTUNITY	Lost Eligibility	58	16 (13)	1 (2)	41	21	23	29	189	96	285
	Percent of Students	60.42%	59.26%	20.00%	62.12%	58.33%	53.49%	51.79%	57.45%	58.18%	57.69%
	06/07 Enrolled Students	91	28	19	58	56	63	76	391	326	717
PERFORMANCE	Lost Eligibility	29	11 (8)	5	28	22	19	14	128	120	248
	Percent of Students	31.87%	39.29%	26.32%	48.28%	39.29%	30.16%	18.42%	32.74%	36.81%	34.59%
	06/07 Enrolled Students	38	3	7	19	25	26	26	144	329	473
HONORS	Lost Eligibility	6	0	0	4	9	4	4	27	32	59
	06/07 Enrolled Students	15.79%	0.00%	0.00%	21.05%	36.00%	15.38%	15.38%	18.75%	9.73%	12.47%
	06/07 Enrolled Students	252	67	46	161	128	154	167	975	820	1,795
Total	Lost Eligibility	110	31 (24)	13 (15)	84	56	57	52	403	248	651
	Percent of Students	43.65%	46.27%	28.26%	52.17%	43.75%	37.01%	31.14%	41.33%	30.24%	36.27%



Count and Percentage of Students Losing Eligibility During the Academic Year who Qualified through HS Graduation Using GPA and WorkKeys Scores

Statutory Reference: 21-16-1308(c)(ii) Rule Reference: Ch. 38 21 (e) (vi) B

Front Page Reference: V

Remarks: Numbers in parenthesis represent the institution's calculations and indicates pending reconciliation with WDE.

	Data	Casper College	Central Wyoming College	Eastern Wyoming College	Laramie County Community College	Northern Wyoming Community College District	Northwest College	Western Wyoming Community College	Community College Total	I Injurcity of	Grand Total
	06/07 Enrolled Students	7	1		2			3	13		13
CAREER	Lost Eligibility	3	1 (0)		1			1	6		6
	Percent of Students	42.86%	100.00%		50.00%			33.33%	46.15%		46.15%



Statutory Reference: 21-16-1308(c)(ii)

Rule Reference:Ch. 38 21 (e) (vi) C

Front Page Reference: ${\bf W}$

		Casper College	Central Wyoming College	Eastern Wyoming College	Laramie County Community College	Northern Wyoming Community College District	Northwest College	Western Wyoming Community College	Community College Total	University of Wyoming	Grand Total
	06/07 Enrolled Students				1				1		1
CAREER	Lost Eligibility				1				1		1
	Percent of Students				100.00%				100.00%		100.00%
	06/07 Enrolled Students	1				1			2		2
OPPORTUNITY	Lost Eligibility	1				0			1		1
	Percent of Students	100.00%				0.00%			50.00%		50.00%
	06/07 Enrolled Students	3	2		1	2	2		10		10
PERFORMANCE	Lost Eligibility	0	1		0	1	1		3		3
	Percent of Students	0.00%	50.00%		0.00%	50.00%	50.00%		30.00%		30.00%
	06/07 Enrolled Students	1	1		3		1		6	2	8
HONORS	Lost Eligibility	1	0		3		0		4	1	5
	Percent of Students	100.00%	0.00%		100.00%		0.00%		66.67%	50.00%	62.50%
	06/07 Enrolled Students	5	3		5	3	3		19	2	21
Total	Lost Eligibility	2	1		4	1	1		9	1	10
	Percent of Students	40.00%	33.33%		80.00%	33.33%	33.33%		47.37%	50.00%	47.62%

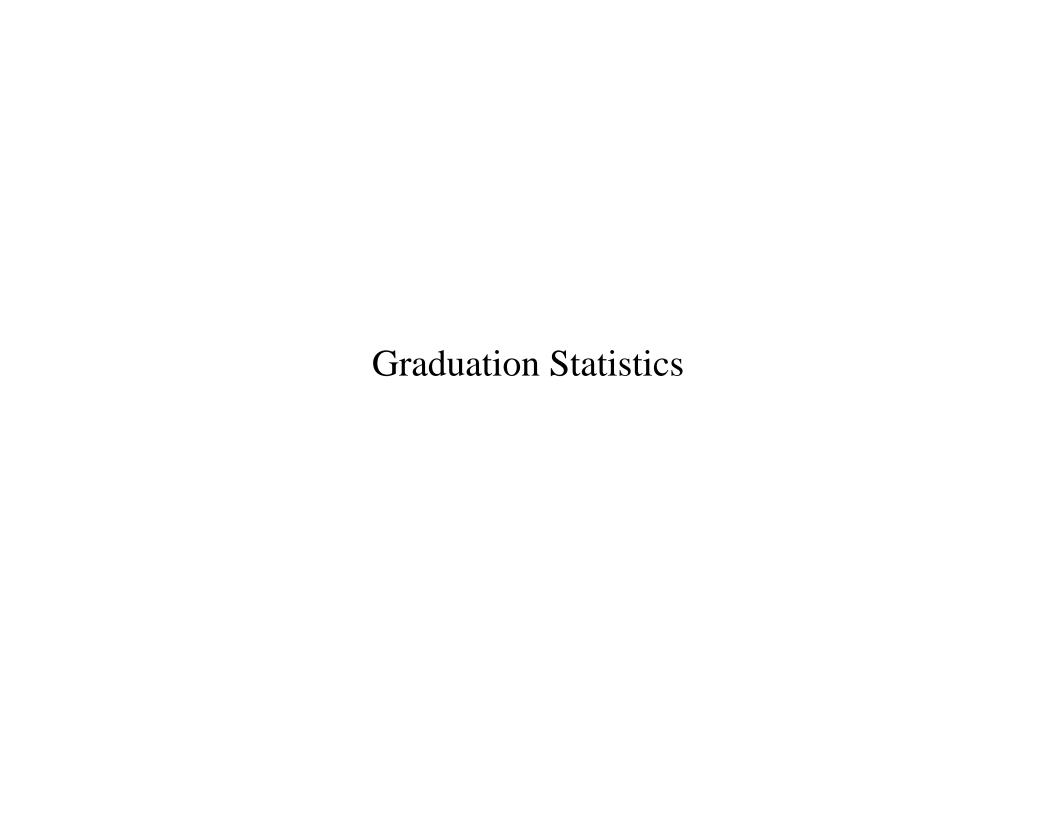


Statutory Reference: 21-16-1308(c)(ii)

Rule Reference:Ch. 38 21 (e) (vi) D

Front Page Reference: ${\bf X}$

		Casper College	Central Wyoming College	Eastern Wyoming College	Laramie County Community College	Northern Wyoming Community College District	Northwest College	Western Wyoming Community College	Community College Total	University of Wyoming	Grand Total
	06/07 Enrolled Students	1			1				2		2
CAREER	Lost Eligibility	0			1				1		1
	Percent of Students	0.00%			100.00%				50.00%		50.00%
OPPORTUNITY	06/07 Enrolled Students				3				3	1	4
	Lost Eligibility				1				1	0	1
	Percent of Students				33.33%				33.33%	0.00%	25.00%
	06/07 Enrolled Students			1	2		1		4		4
PERFORMANCE	Lost Eligibility			0	1		0		1		0
	Percent of Students			0.00%	50.00%		0.00%		25.00%		0.00%
	06/07 Enrolled Students	2			3	1	4	1	11	4	15
HONORS	Lost Eligibility	0			0	0	0	0	0	1	1
	Percent of Students	0.00%			0.00%	0.00%	0.00%	0.00%	0.00%	25.00%	6.67%
	06/07 Enrolled Students	3	_	1	9	1	5	1	20	5	25
Total	Lost Eligibility	0		0	3	0	0	0	3	1	4
	Percent of Students	0.00%		0.00%	33.33%	0.00%	0.00%	0.00%	15.00%	20.00%	16.00%





Statutory Reference: 21-16-1308(c)(iv)

Rule Reference:Ch. 38 21 (e) (iv) B

Front Page Reference: ${\bf N}$

Remarks: For reporting purposes, "Recipient" is the equivalent to "Enrolled". Recipients include students who may not have received Hathaway scholarship funds pursuant to Section 15 (a) of Chapter 38, Emergency Hathaway Rules.

		Casper College	Central Wyoming College	Eastern Wyoming College	Laramie County Community College	Northern Wyoming Community College District	Northwest College	Western Wyoming Community College	Community College Total	University of Wyoming	Grand Total
	06/07 Enrolled Students	35	10	15	22	11	22	12	127		127
CAREER	Graduated	1	0	2	0	0	0	0	3		3
	Percent of Students	2.86%	0.00%	13.33%	0.00%	0.00%	0.00%	0.00%	2.36%		2.36%
	06/07 Enrolled Students	97	27	5	69	37	43	56	334	166	500
OPPORTUNITY	Graduated	1	1	0	0	1	0	0	3	0	3
	Percent of Students	1.03%	3.70%	0.00%	0.00%	2.70%	0.00%	0.00%	0.90%	0.00%	0.60%
	06/07 Enrolled Students	94	30	20	61	58	66	76	405	326	731
PERFORMANCE	Graduated	1	1	2	0	0	0	0	4	0	4
	Percent of Students	1.06%	3.33%	10.00%	0.00%	0.00%	0.00%	0.00%	0.99%	0.00%	0.55%
	06/07 Enrolled Students	41	4	7	25	26	31	27	161	335	496
HONORS	Graduated	1	0	1	1	0	0	0	3	0	3
	Percent of Students	2.44%	0.00%	14.29%	4.00%	0.00%	0.00%	0.00%	1.86%	0.00%	0.60%
	06/07 Enrolled Students	267	71	47	177	132	162	171	1,027	827	1,854
Total	Graduated	4	2	5	1	1	0	0	13	0	13
	Percent of Students	1.50%	2.82%	10.64%	0.56%	0.76%	0.00%	0.00%	1.27%	0.00%	0.70%