

Growth & Reports

Emily Brantz

Assessment Consultant

Our Goals for Today



- Review what growth is
- Access sample growth reports
- Use reports to foster conversations around growth

The Basics of Growth



The measurable change in an individual student's performance over time, using scores from one year to the next.





Why is growth important?



- Wyoming Accountability in Education Act (WAEA)
- Demonstrates improvement
- Creates goals for high achieving students

Growth Terminology



- Academic Peers
- Percentile Score
- Student Growth Percentile (SGP)
- Median Growth Percentile (MGP)

Rules of Thumb



- Student Growth Percentile Interpretation
 - < 35 is low growth
 - 35 to 65 is typical growth
 - ≥ 66 is high growth
- School Growth Score Interpretation
 - WAEA school MGP cut-points
 - < 45 is below target
 - 45 to 59 is meeting target
 - ≥ 60 is exceeding target

Growth Trends




- Student Growth Percentile is NOT correlated with proficiency
- Many proficient students are not keeping up

Growth Trends



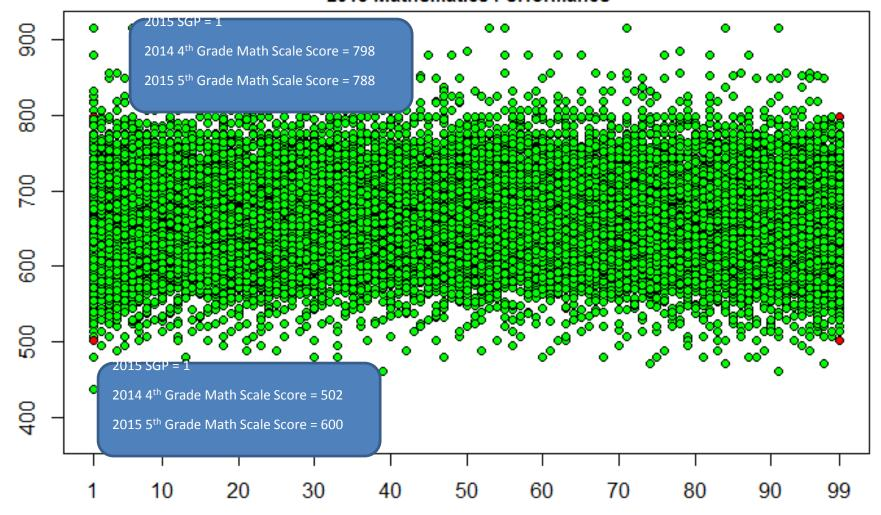
A Student Growth Percentile is <u>NOT</u> correlated with proficiency.



Growth and Prior Achievement

WYOMING DEPARTMENT OF EDUCATION

Wyoming 5th Grade Students 2015 Mathematics Performance



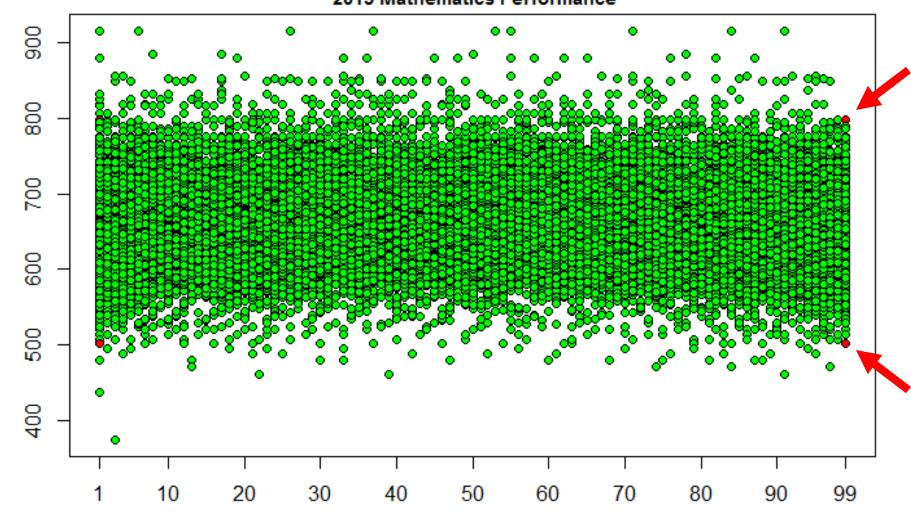
Prior Achievement | Students' 2014 PAWS Scale Scores

Growth | Students' 2015 Growth Percentiles

Growth and Prior Achievement



Wyoming 5th Grade Students 2015 Mathematics Performance



Prior Achievement | Students' 2014 PAWS Scale Scores

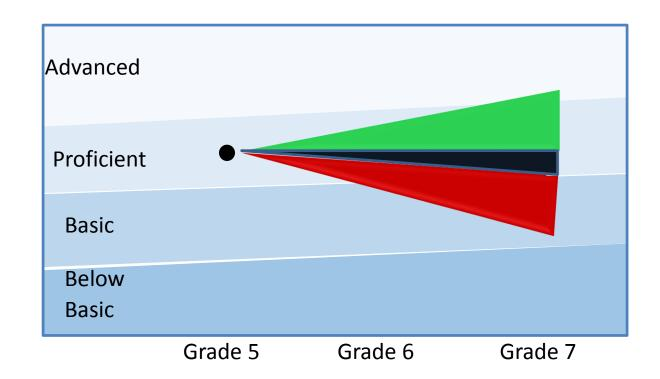
Growth | Students' 2015 Growth Percentiles

Growth Trends



Many proficient students are not keeping up.

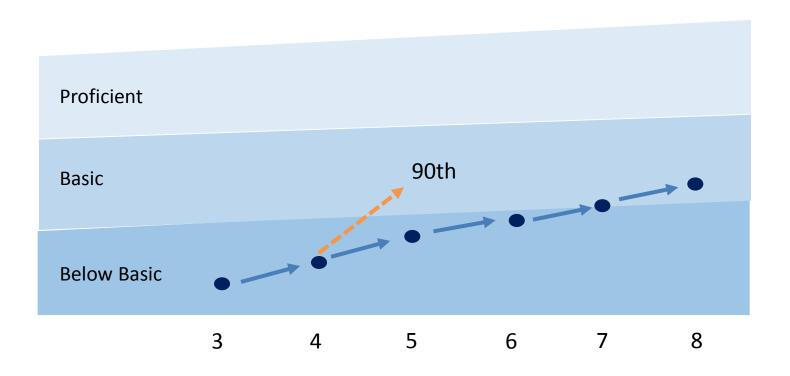




Growth Trends



Some low-achieving students are not growing fast enough to catch up.



Privacy, Security, and Confidentiality WYOM



We take our moral and legal responsibility to protect student privacy and ensure data security and confidentiality seriously.

Security



The policies and practices implemented at the state, district, and school levels to ensure that data are kept safe from corruption and that access is limited and appropriate.

Confidentiality



The obligation of a person with access to another individual's personally identifiable information not to share it without consent.

What resources are out there for me to use to focus on growth?



Sample School 1

How to interpret this student growth & achievement report



PAWS Scale Score



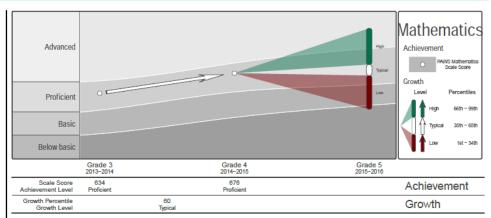
PAWS Achievement Levels

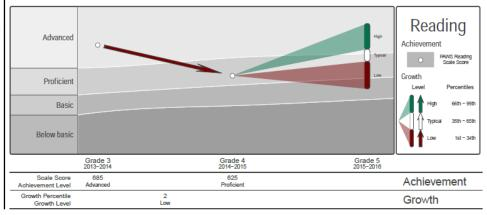


Student Growth Percentile

Suggested Uses

- Review past growth to assess student academic progress toward PAWS achievement goals.
- Develop remediation or enrichment plans based on rate of growth needed to reach higher PAWS achievement levels.
- Identify the rate of progress needed in order to reach or maintain proficient status on the PAWS next year.

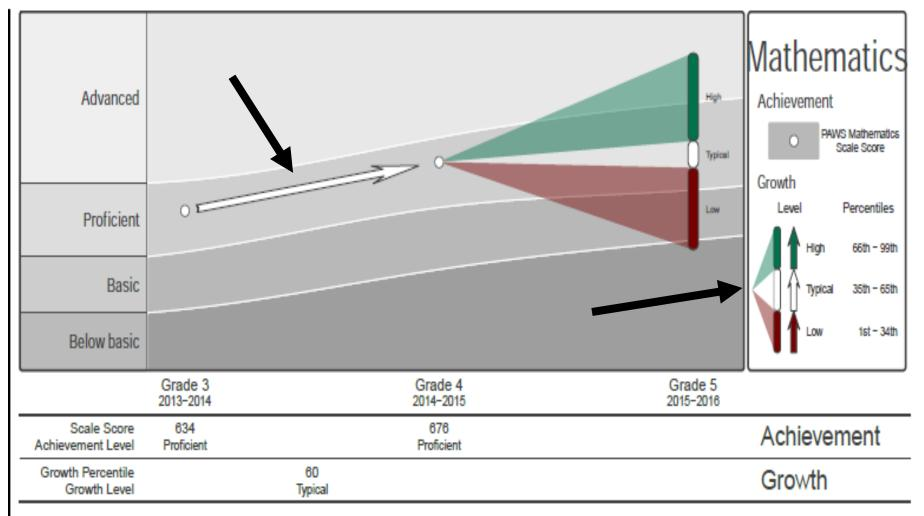




For more information please visit the Wyoming Department of Education (WY) at http://edu.wyoming.gov/educators/assessment/paws/ or contact deb.lindsey@wyo.gov Cooperatively developed by the WY & the Center for Assessment, Inc. Distributed by the WY.

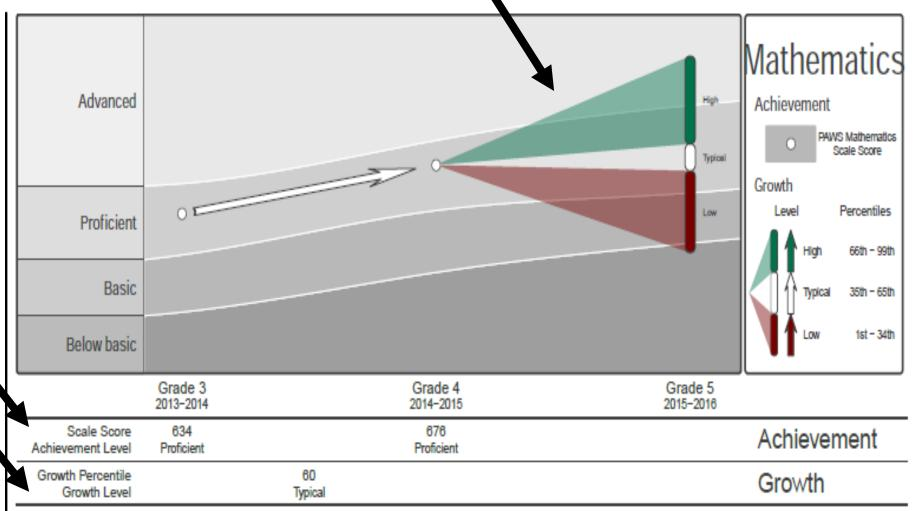
Individual Student Growth Report



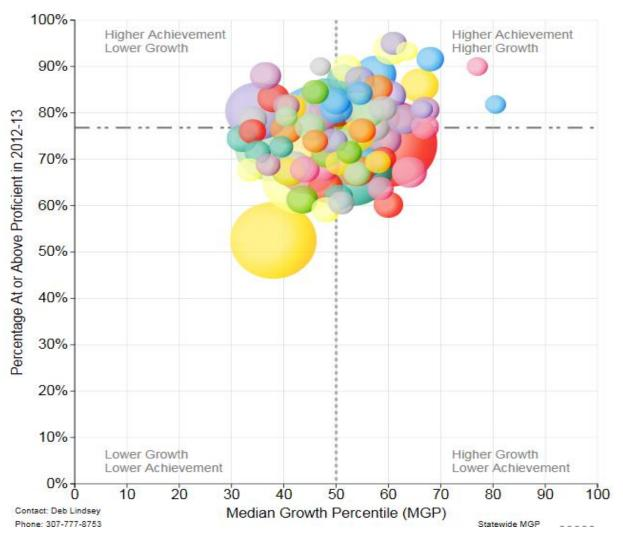


Individual Student Growth Report

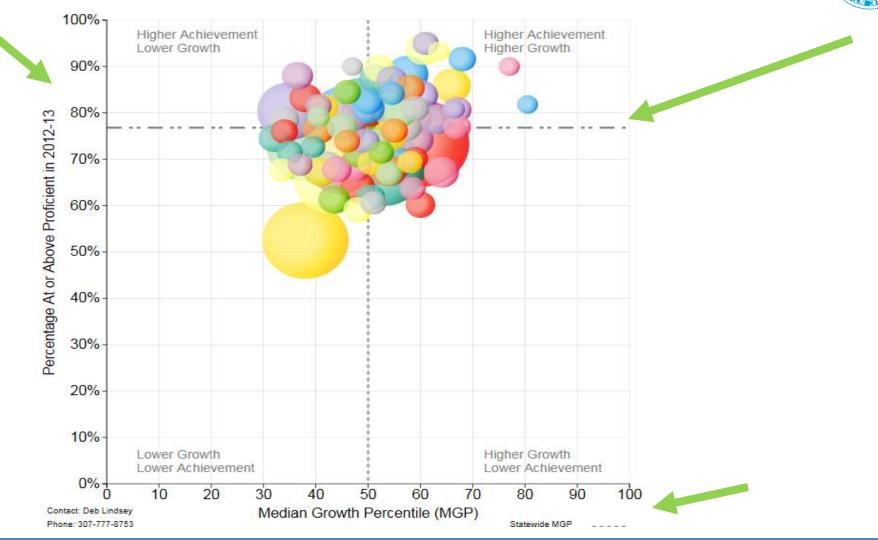




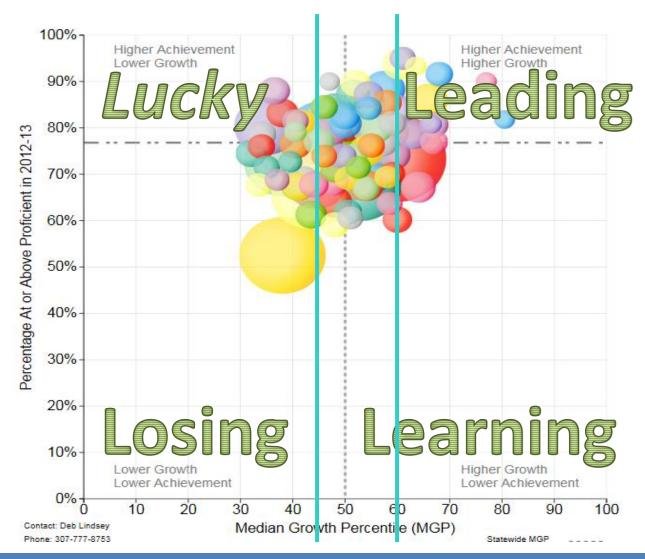




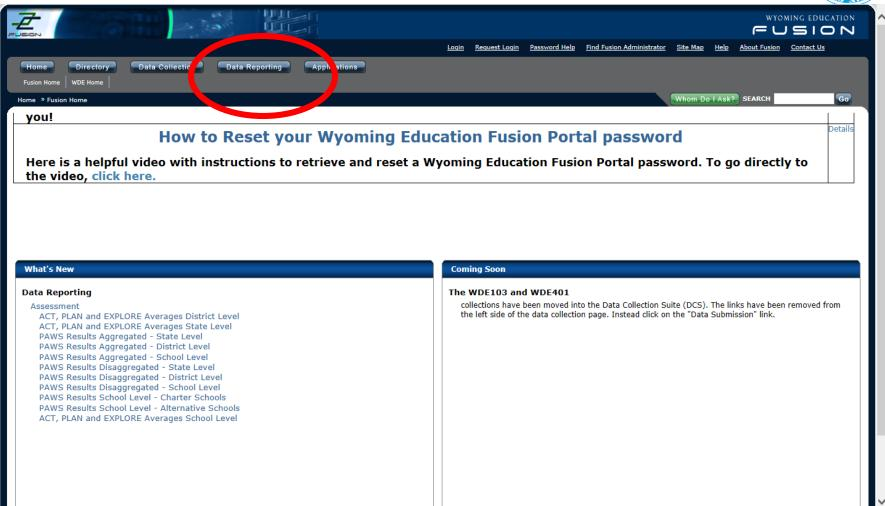




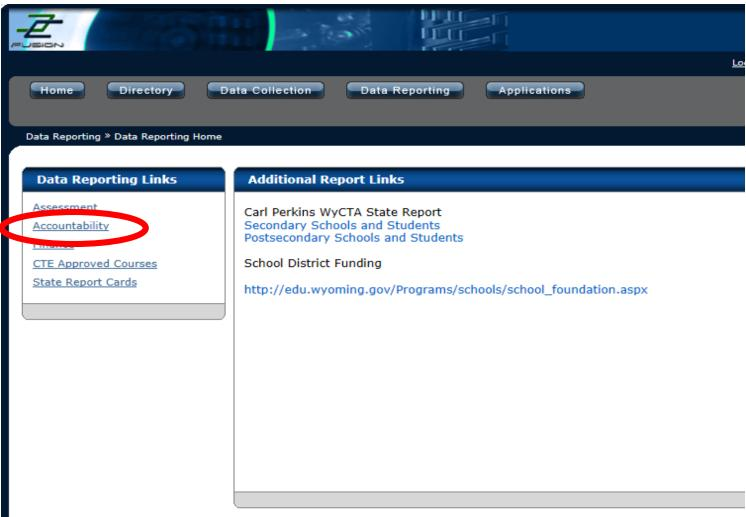














Data Reporting » Accountability Reports

Data Reporting Links

Assessment

Accountability

Finance

CTE Approved Courses

State Report Cards

Accountability Reports

AMAO Determinations State Level

AYP Results - District and School Level

Growth and Achievement Report

Growth and Achievement Report - Demonstration Data Set

Growth and Achievement Report Legend

Student Growth Percentile Distribution by District - Demonstration Data Set

Student Growth Percentile Distribution by School - Demonstration Data Set

WAEA 2013 Pilot Elementary and Middle School Performance Report

WAEA 2013 Pilot High School Performance Report

WAEA 2013 Pilot School Performance Overview

WAEA 2014 Elementary and Middle School Performance Report

WAEA 2014 Elementary and Middle School Performance Report Summary

WAEA 2014 High School Performance Report

WAEA 2014 High School Performance Report Summary



SGP Distribution Reports



Data Reporting » Accountability Reports

Data Reporting Links

Assessment

Accountability

<u>Finance</u>

CTE Approved Courses

State Report Cards

Accountability Reports

AMAO Determinations State Level

AYP Results - District and School Level

Growth and Achievement Report

Growth and Achievement Report - Demonstration Data Set

Growth and Achievement Report Legend

Student Growth Percentile Distribution by District - Demonstration Data Set

Student Growth Percentile Distribution by School - Demonstration Data Set

WAEA 2013 Pilot Elementary and Pilotile School Performance Report

WAEA 2013 Pilot High School Performance Report

WAEA 2013 Pilot School Performance Overview

WAEA 2014 Elementary and Middle School Performance Report

WAEA 2014 Elementary and Middle School Performance Report Summary

WAEA 2014 High School Performance Report

WAEA 2014 High School Performance Report Summary



Using the data



- School improvement teams
- Possibilities rather than failures
- All students rather than just "bubble students"
- Inform instruction
- More accessible by general public so the possibility to engage parents in solutions is greater.



Deb Lindsey,

307-777-8753, <u>Deb.Lindsey@wyo.gov</u>

Jessica Steinbrenner

307-777-8568,


Jessica.Steinbrenner@wyo.gov

Emily Brantz,

307-777-5296, Emily.Brantz1@wyo.gov

Michelle Carroll,

307-777-3618, Michelle.Carroll@wyo.gov



Wyoming Strong

QUESTIONS?