

Keys to Excellence

What is Keys to Excellence?

- A self-assessment tool to evaluate your program in four areas:
 - Administration
 - Communications and Marketing
 - Nutrition and Nutrition Education
 - Operations

Why must you complete it?


In 2008 the Wyoming State Legislature passed Senate File 70. This Provided school districts with state food service operations subsidy for school year 2008-2009 and 2009-2010. One of the requirements was a Food Service Operations Annual Report be completed for the district to receive the funding in the School Foundation Account. This annual report was WDE-239. The subsidy was given for two years and was voted not to be continued. What did continue was the requirement of the annual report.

In 2010 WDE submitted a proposal to the legislature to change the Food Service Operations Annual Report from the WDE 239 to the Keys to Excellence. This change was approved and is still a requirement of Senate File 70.

In 2010 Wyoming Department of Education also began paying for district SNA memberships to provide access to the Keys to Excellence self assessment tool. They are tied to one person in your district. Contact Tamra if you have questions about who your membership is connected to.

Who must complete it?

All School Districts are required to complete the Keys to Excellence and submit the questions for all areas annually.



How does it help your district, school or institution?

- Demonstrate your commitment to excellence in school nutrition
- Determine areas that need improvement
- Help to develop continuity with different departments in your district
- Benchmark your program's quality
- Gain respect from the broader educational community

How does the State Agency use the information?

- The State Agency keeps records of the Keys to Excellence report from each district. The agency does not do any analysis of the data.
- The State Agency is prepared to share the reports with the legislature if asked.
- The purpose of the Keys to Excellence is to help each district look at their entire food service operation annually and analyze strengths and weaknesses.

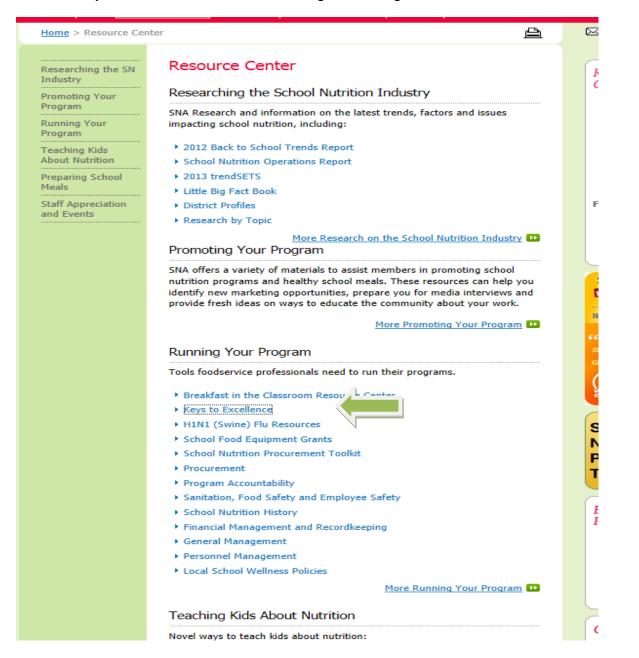


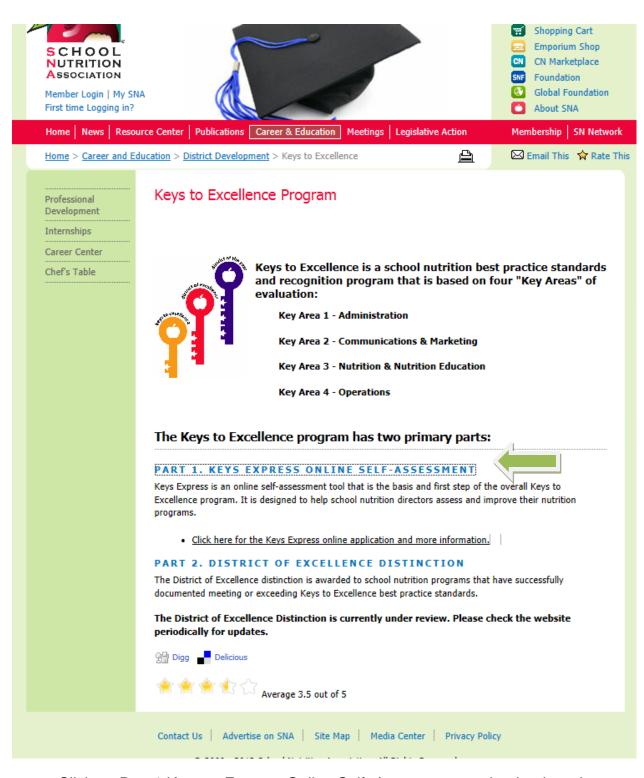
Keys to Excellent website is located: http://www.schoolnutrition.org/



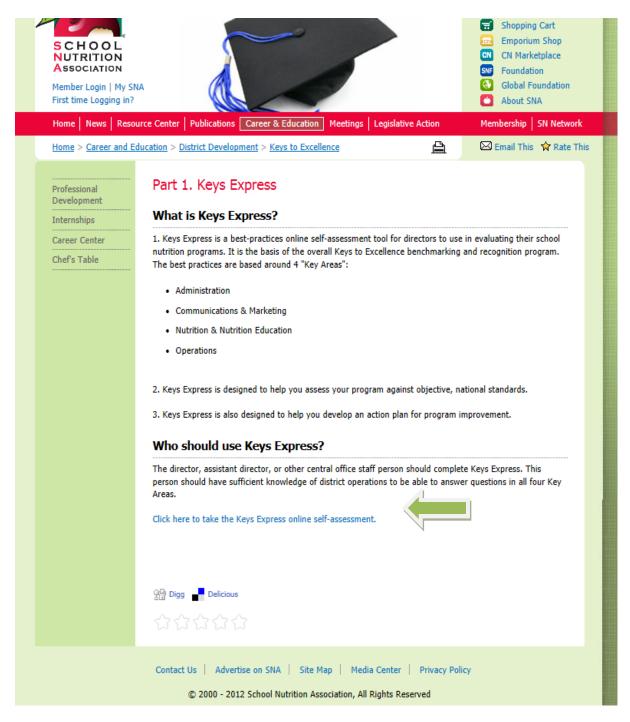
Click on the resource center

Click on Keys to Excellence under "Running Your Program"

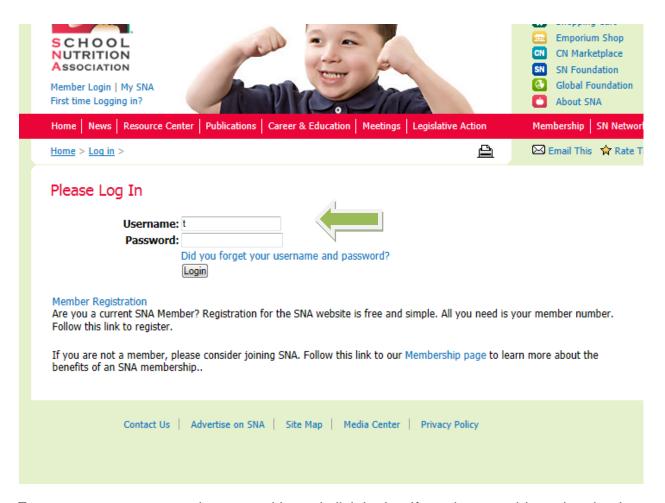




Click on Part 1 Keys to Express Online Self- Assessment under the three keys.



Click on the blue line that says: Click here to take the Keys Express online selfassessment.



Enter your user name and password in and click login. If you have problems logging in please contact Carla Martin at SNA <u>1-800-877-8822</u>. Explain that you are from Wyoming and have a district membership that is paid by the state agency (if that is your situation). They will help you with your user name and password.



Keys to Excellence

Home About Keys Guided Tour Keys Express Keys Classic Resources Building Support

Welcome to Keys Express

Select a section below to start Keys Express. You do not need to complete the sections in any order. At the end of the assessment, you will be able to print your answers and create comparison reports. If you are unable to complete an entire section in one sitting be sure to click "Save and Exit" to save your work.

- GO Administration
- GO Communications & Marketing
- 60 Nutrition & Nutrition Education
- GO Operations



If this is your first go at it, click on the section and answer the questions.

YOUR PREVIOUS ASSESSMENTS

If you wish to view a previous assessment file, please select from the list below. You will be able to change your answers only for your most recent assessment.

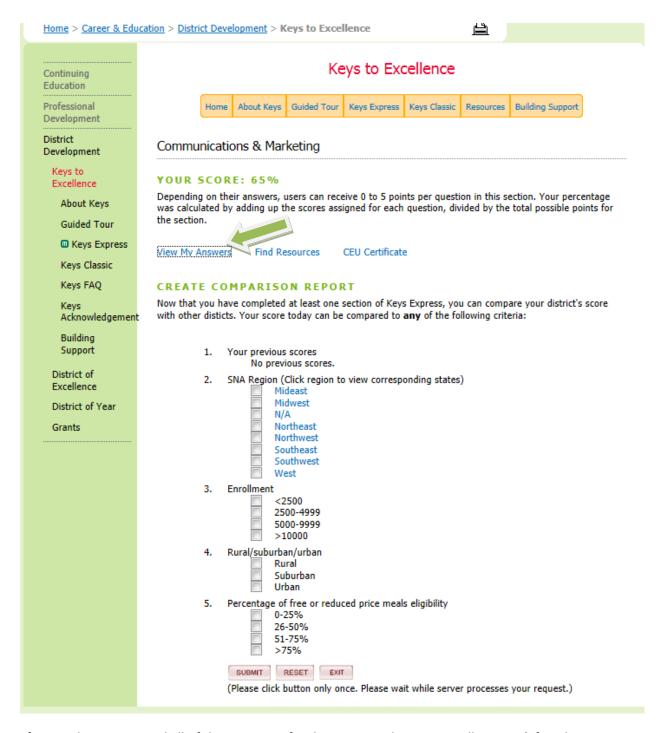
Administration 8/17/2011 In Progress Modify

Communications & Marketing 8/25/2011 In Progress Modify

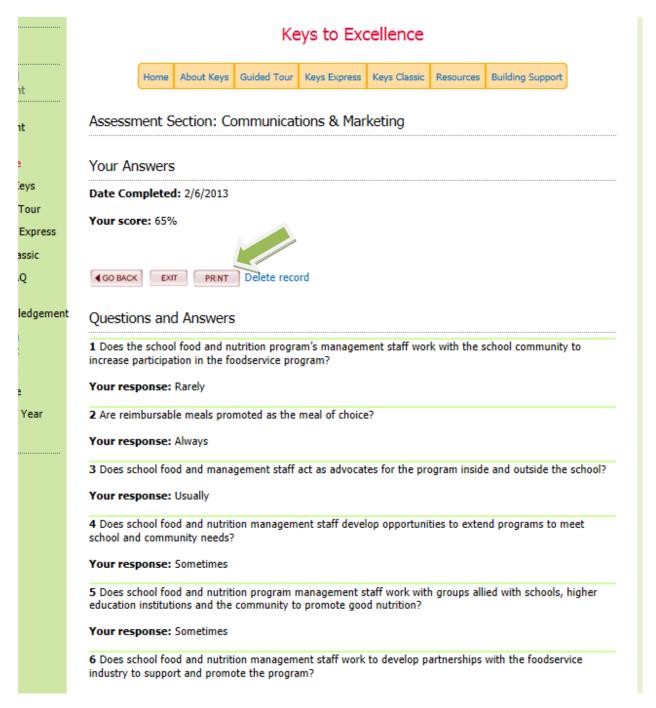
Nutrition & Nutrition Education 8/17/2011 Archive, Score: 88% View Delete CEU Certificate Create Report

Operations 9/14/2011 In Progress Modify You will then see the four parts of Keys to Excellence. If you have already done one from last year, you just click on each one (modify) and answer the questions. That should be the case for most of you.





After you have answered all of the questions for that section, this screen will appear (after the survey that you do not have to answer). You can fill out the comparison report if you want to. Either way click view "My Answers" in blue under "Your Score" that is in green.



Click on print (in pink). Go back and complete and print each section. Then send me your questions and answers **from each section**. Please <u>write your school, RCCI or</u> district on the top of the first sheet.

Then scan them in an email or mail them to Tamra Jackson. If you have questions contact Tamra at: 307-777-6263 or tamra.jackson@wyo.gov